ALAMANCE

Alamance Chamber of Commerce

POPULATION (000S)

EMPLOYMENT (000S)

UNEMPLOYMENT RATE

PER CAPITA INCOME (000S)

336-228-1338 alamancechamber.com EMPLOYMENT BY INDUSTRY Health care: 18.5% Retail: 14.5%

LARGEST PRIVATE-SECTOR EMPLOYER Laboratory Corporation of America

LARGEST CITY/TOWN Burlington (part): population 58,193

COUNTY PROPERTY TAX 46.9 cents per \$100 value

HIGHER EDUCATION Elon University; Alamance Community College

ALEXANDER

Alexander County Economic Development Corp.

828-632-1161 alexanderedc.org



	2013	2023
POPULATION (000S)	36.8	36.4
EMPLOYMENT (000S)	8.8	8.8
UNEMPLOYMENT RATE	8.3%	3.2%
PER CAPITA INCOME (000S)	\$29.8	\$48.0

EMPLOYMENT BY INDUSTRY Manufacturing: 34.2% Government: 10.2%

LARGEST PRIVATE-SECTOR EMPLOYER
Craftmaster Furniture

LARGEST CITY/TOWN Taylorsville: population 2,327

COUNTY PROPERTY TAX 65.0 cents per \$100 value

HIGHER EDUCATION
Catawba County Community College

ALLEGHANY

2013 2023*

153.6

57.4

8.4%

\$34.2

1814

66.7

3.4%

\$49.0

Alleghany County Chamber of Commerce

336-372-5473 alleghanycountychamber.com



100	2013	2023*
POPULATION (000S)	10.9	11.4
EMPLOYMENT (000S)	3.2	3.2
UNEMPLOYMENT RATE	9.2%	4.5%
PER CAPITA INCOME (000S)	\$30.4	\$44.5

EMPLOYMENT BY INDUSTRY Manufacturing: 19.2% Retail: 9.1%

LARGEST PRIVATE-SECTOR EMPLOYER Parkdale Mills

LARGEST CITY/TOWN Sparta: population 1,906

COUNTY PROPERTY TAX 59.7 cents per \$100 value

HIGHER EDUCATION Wilkes Community College

ANSON

Anson Economic Development Corp.

336-430-6318 ansonedc.com



	2013	2023
POPULATION (000S)	25.4	22.1
EMPLOYMENT (000S)	7.5	6.7
UNEMPLOYMENT RATE	10.2%	4.0%
PER CAPITA INCOME (000S)	\$29.2	\$50.2

EMPLOYMENT BY INDUSTRY Manufacturing: 20.0% Government: 13.9%

LARGEST PRIVATE-SECTOR EMPLOYER Peoplease

LARGEST CITY/TOWN Wadesboro: population 4,921

COUNTY PROPERTY TAX 77.7 cents per \$100 value

HIGHER EDUCATION South Piedmont Community College

ASHE

Ashe County Economic Development

336-846-5535 growashe.com



100	2013	2023*
POPULATION (000S)	26.8	27.0
EMPLOYMENT (000S)	7.0	7.3
UNEMPLOYMENT RATE	10.5%	3.0%
PER CAPITA INCOME (000S)	\$30.9	\$44.4

EMPLOYMENT BY INDUSTRY Retail: 16.1% Health care: 14.9%

LARGEST PRIVATE-SECTOR EMPLOYER American Emergency Vehicles

LARGEST CITY/TOWN Jefferson: population 1,628

COUNTY PROPERTY TAX 44.0 cents per \$100 value

HIGHER EDUCATION Wilkes Community College

AVERY

Avery County Economic Development Council

828-387-0994 averycounty.com/edc



2013	2023*
17.8	17.3
6.6	7.2
9.9%	3.0%
\$29.0	\$45.7
	17.8 6.6 9.9%

EMPLOYMENT BY INDUSTRY Hospitality: 13.1% Retail: 12.5%

LARGEST PRIVATE-SECTOR EMPLOYER Sugar Mountain Resort

LARGEST CITY/TOWN Banner Elk: population 1,174

COUNTY PROPERTY TAX 40.0 cents per \$100 value

HIGHER EDUCATION Lees-McRae College; Mayland Community College

BEAUFORT

Beaufort County Economic Development

252-946-3970 beaufortedc.com



EMPLOYMENT BY INDUSTRY Manufacturing: 14.5% Retail: 14.1%

LARGEST PRIVATE-SECTOR EMPLOYER Nutrien

LARGEST CITY/TOWN Washington: population 9,705

COUNTY PROPERTY TAX 62.5 cents per \$100 value

HIGHER EDUCATION Beaufort County Community College

BERTIE

Bertie County Economic Development

252-794-5301 co.bertie.nc.us



1		
	2013	2023*
POPULATION (000S)	19.9	16.8
EMPLOYMENT (000S)	6.1	5.1
UNEMPLOYMENT RATE	11.3%	4.4%
PER CAPITA INCOME (000S)	\$31.3	\$49.4

EMPLOYMENT BY INDUSTRY Government: 13.3% Health care: 12.6%

LARGEST PRIVATE-SECTOR EMPLOYER Perdue Farms

LARGEST CITY/TOWN Windsor: population 3,230

COUNTY PROPERTY TAX 93.0 cents per \$100 value

HIGHER EDUCATION Roanoke-Chowan Community College; Martin Community College

BLADEN

Bladen County Economic Development Commission

910-645-2292 bladennc.govoffice3.com



EMPLOYMENT BY INDUSTRY Manufacturing: 47.0% Education: 6.8%

LARGEST PRIVATE-SECTOR EMPLOYER Smithfield Foods

LARGEST CITY/TOWN Elizabethtown: population 3,253

COUNTY PROPERTY TAX 78.5 cents per \$100 value

HIGHER EDUCATION Bladen Community College

BRUNSWICK

Brunswick Business and Industry Development

910-408-1603 brunswickbid.com



EMPLOYMENT BY INDUSTRY Retail: 16.5% Hospitality: 14.4%

LARGEST PRIVATE-SECTOR EMPLOYER
Walmart

LARGEST CITY/TOWN Leland: population 30,264

COUNTY PROPERTY TAX 34.2 cents per \$100 value

HIGHER EDUCATION Brunswick Community College

BUNCOMBE

Economic Development Coalition Asheville-Buncombe County

828-258-6101

ashevillechamber.org/economic-development



-	2013	2023*
POPULATION (000S)	249.3	276.4
EMPLOYMENT (000S)	116.5	138.4
UNEMPLOYMENT RATE	6.4%	2.7%
PER CAPITA INCOME (000S)	\$37.4	\$61.6

EMPLOYMENT BY INDUSTRY Health care: 18.5% Hospitality: 13.2%

LARGEST PRIVATE-SECTOR EMPLOYER
Mission Health

LARGEST CITY/TOWN Asheville: population 97,036

COUNTY PROPERTY TAX 51.8 cents per \$100 value

HIGHER EDUCATION UNC Asheville; Montreat College; Warren Wilson College; Asheville-Buncombe Technical Community College

BURKE

Burke Development Inc.

828-764-9370 burkedevinc.com



100	2013	2023*
POPULATION (000S)	88.0	89.2
EMPLOYMENT (000S)	29.4	29.5
UNEMPLOYMENT RATE	9.5%	3.3%
PER CAPITA INCOME (000S)	\$28.9	\$44.6

EMPLOYMENT BY INDUSTRY Manufacturing: 25.0% Health care: 21.7%

LARGEST PRIVATE-SECTOR EMPLOYER Carolinas HealthCare System Blue Ridge

LARGEST CITY/TOWN
Morganton: population 18,260

COUNTY PROPERTY TAX 56.0 cents per \$100 value

HIGHER EDUCATION Western Piedmont Community College

CABARRUS

Cabarrus Economic Development Corp.

704-703-1725 cabarrusedc.com



	2013	2023*
POPULATION (000S)	188.7	243.9
EMPLOYMENT (000S)	64.9	85.0
UNEMPLOYMENT RATE	7.8%	3.2%
PER CAPITA INCOME (000S)	\$37.0	\$54.8

EMPLOYMENT BY INDUSTRY Retail: 15.0% Health care: 13.3%

LARGEST PRIVATE-SECTOR EMPLOYER Amazon

LARGEST CITY/TOWN Concord (part): population 113,371

COUNTY PROPERTY TAX 57.6 cents per \$100 value

HIGHER EDUCATION Barber-Scotia College; Rowan-Cabarrus Community College; Cabarrus College of Health Sciences

CALDWELL

Caldwell County Economic Development

828-728-0768 caldwelledc.org



	2013	2023*
POPULATION (000S)	81.6	81.8
EMPLOYMENT (000S)	23.0	25.4
UNEMPLOYMENT RATE	9.7%	3.4%
PER CAPITA INCOME (000S)	\$28.7	\$44.8

EMPLOYMENT BY INDUSTRY Manufacturing: 22.6% Health care: 13.9%

LARGEST PRIVATE-SECTOR EMPLOYER Merchants Distributors

LARGEST CITY/TOWN Lenoir: population 18,766

COUNTY PROPERTY TAX 63.0 cents per \$100 value

HIGHER EDUCATION Caldwell Community College and Technical Institute

CAMDEN

Camden County Economic Development Commission

252-338-6363 camdencountync.gov



	2013	2023*
POPULATION (000S)	9.9	11.1
EMPLOYMENT (000S)	1.5	1.2
UNEMPLOYMENT RATE	7.6%	3.3%
PER CAPITA INCOME (000S)	\$41.5	\$56.9

EMPLOYMENT BY INDUSTRY Government: 11.5% Retail: 10.0%

LARGEST PRIVATE-SECTOR EMPLOYER Easter Seals UCP North Carolinas

LARGEST CITY/TOWN Elizabeth City (part): population 39

COUNTY PROPERTY TAX 73.0 cents per \$100 value

HIGHER EDUCATION College of The Albemarle

CARTERET

Carteret County Economic Development Department

252-648-7880 carteretedc.com



EMPLOYMENT BY INDUSTRY Hospitality: 17.8% Retail: 17.7%

LARGEST PRIVATE-SECTOR EMPLOYER Walmart

LARGEST CITY/TOWN Morehead City: population 10,050

COUNTY PROPERTY TAX 34.0 cents per \$100 value

HIGHER EDUCATION Carteret Community College

CASWELL

Caswell County Office of Economic Development

336-933-4674 allincaswellnc.com



-	2013	2023*
POPULATION (000S)	23.5	22.1
EMPLOYMENT (000S)	3.1	2.9
UNEMPLOYMENT RATE	8.5%	3.6%
PER CAPITA INCOME (000S)	\$29.5	\$41.2

EMPLOYMENT BY INDUSTRY Government: 19.5% Education: 16.0%

LARGEST PRIVATE-SECTOR EMPLOYER WS Construction

LARGEST CITY/TOWN Yanceyville: population 1,855

COUNTY PROPERTY TAX 58.5 cents per \$100 value

HIGHER EDUCATION
Piedmont Community College

CATAWBA

Catawba County Economic Development Corp.

828-267-1564 catawbaedc.org



	2013	2023*
POPULATION (000S)	155.6	166.4
EMPLOYMENT (000S)	80.5	90.1
UNEMPLOYMENT RATE	9.6%	3.3%
PER CAPITA INCOME (000S)	\$35.9	\$55.2

EMPLOYMENT BY INDUSTRY Manufacturing: 26.5% Retail: 12.6%

LARGEST PRIVATE-SECTOR EMPLOYER Corning Optical

LARGEST CITY/TOWN Hickory (part): population 45,298

COUNTY PROPERTY TAX 39.9 cents per \$100 value

HIGHER EDUCATION Lenoir-Rhyne University; Catawba Valley Community College

CHATHAM

Chatham County Economic Development Corp.

919-542-8274 chathamedc.org



	2013	2023*
POPULATION (000S)	66.0	80.5
EMPLOYMENT (000S)	14.1	17.3
UNEMPLOYMENT RATE	5.7%	3.0%
PER CAPITA INCOME (000S)	\$49.2	\$79.8

EMPLOYMENT BY INDUSTRY Health care: 16.0% Retail: 10.2%

LARGEST PRIVATE-SECTOR EMPLOYER Carolina Meadows

LARGEST CITY/TOWN Siler City: population 7,909

COUNTY PROPERTY TAX 72.5 cents per \$100 value

HIGHER EDUCATION Central Carolina Community College

CHEROKEE

Cherokee County Economic Development

828-835-9564, ext. 204 cherokeecounty-nc.gov



100	2013	2023*
POPULATION (000S)	27.2	29.2
EMPLOYMENT (000S)	7.7	8.0
UNEMPLOYMENT RATE	11.2%	3.9%
PER CAPITA INCOME (000S)	\$28.1	\$40.0

EMPLOYMENT BY INDUSTRY Retail: 18.0% Health care: 17.0%

LARGEST PRIVATE-SECTOR EMPLOYER Erlanger Western Carolina Hospital

LARGEST CITY/TOWN Murphy: population 1,838

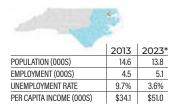
COUNTY PROPERTY TAX 61.0 cents per \$100 value

HIGHER EDUCATION
Tri-County Community College

CHOWAN

Edenton Chowan Partnership Inc.

252-482-2007 edenton.net



EMPLOYMENT BY INDUSTRY Health care: 16.8% Retail: 12.8%

LARGEST PRIVATE-SECTOR EMPLOYER Meherrin Agricultural & Chemical

LARGEST CITY/TOWN Edenton: population 4,458

COUNTY PROPERTY TAX 69.5 cents per \$100 value

HIGHER EDUCATION College of The Albemarle

CLAY

Clay County Economic Development

828-389-0089 economic.claync.us



	2013	2023*
POPULATION (000S)	10.7	11.8
EMPLOYMENT (000S)	1.9	2.1
UNEMPLOYMENT RATE	8.2%	3.7%
PER CAPITA INCOME (000S)	\$28.3	\$43.8

EMPLOYMENT BY INDUSTRY Retail: 18.7% Hospitality: 13.1%

LARGEST PRIVATE-SECTOR EMPLOYER Ingles Markets

LARGEST CITY/TOWN Hayesville: population 461

COUNTY PROPERTY TAX 43.0 cents per \$100 value

HIGHER EDUCATION
Tri-County Community College

CLEVELAND

Cleveland County Economic Development Partnership

704-669-4703 chooseclevelandcountync.com



. 107	2013	2023*
POPULATION (000S)	96.8	100.6
EMPLOYMENT (000S)	33.3	36.4
UNEMPLOYMENT RATE	9.4%	3.5%
PER CAPITA INCOME (000S)	\$31.2	\$45.1

EMPLOYMENT BY INDUSTRY Manufacturing: 19.8% Health care: 14.4%

LARGEST PRIVATE-SECTOR EMPLOYER Walmart

LARGEST CITY/TOWN Shelby: population 22,105

COUNTY PROPERTY TAX 68.8 cents per \$100 value

HIGHER EDUCATION Gardner-Webb University; Cleveland Community College

COLUMBUS

Columbus County Economic Development Commission

910-640-6608 columbusedc.com



400	2013	2023*
POPULATION (000S)	56.1	50.0
EMPLOYMENT (000S)	16.4	15.0
UNEMPLOYMENT RATE	11.2%	4.0%
PER CAPITA INCOME (000S)	\$30.1	\$44.1

EMPLOYMENT BY INDUSTRY Health care: 17.1% Retail: 13.4%

LARGEST PRIVATE-SECTOR EMPLOYER International Paper

LARGEST CITY/TOWN Whiteville: population 4,720

COUNTY PROPERTY TAX 80.5 cents per \$100 value

HIGHER EDUCATION Southeastern Community College

CRAVEN

Craven County Economic Development

252-633-5300 cravencountync.gov



EMPLOYMENT BY INDUSTRY Health care: 17.5% Government: 16.7%

LARGEST PRIVATE-SECTOR EMPLOYER BSH Home Appliances

LARGEST CITY/TOWN New Bern: population 33,917

COUNTY PROPERTY TAX 44.5 cents per \$100 value

HIGHER EDUCATION Craven Community College

CUMBERLAND

Fayetteville Cumberland Economic Development Corp.

910-500-6464 fcedc.com



 POPULATION (000S)
 332.8
 342.9

 EMPLOYMENT (000S)
 117.7
 122.4

 UNEMPLOYMENT RATE
 9.6%
 4.7%

 PER CAPITA INCOME (000S)
 \$34.0
 \$46.0

EMPLOYMENT BY INDUSTRY Health care: 19.4% Retail: 13.7%

LARGEST PRIVATE-SECTOR EMPLOYER Walmart

LARGEST CITY/TOWN Fayetteville: population 209,975

COUNTY PROPERTY TAX 79.9 cents per \$100 value

HIGHER EDUCATION Methodist University; Fayetteville State University; Fayetteville Technical Community College

CURRITUCK

Currituck County Economic Development

252-232-0719 currituckcountync.gov



	2013	2023*
POPULATION (000S)	24.2	32.2
EMPLOYMENT (000S)	6.3	7.5
UNEMPLOYMENT RATE	6.3%	3.1%
PER CAPITA INCOME (000S)	\$39.3	\$59.4

EMPLOYMENT BY INDUSTRY Retail: 19.4% Education: 13.2%

LARGEST PRIVATE-SECTOR EMPLOYER Food Lion

LARGEST CITY/TOWN Myock, unincorporated

COUNTY PROPERTY TAX 62.0 cents per \$100 value

HIGHER EDUCATION College of The Albemarle

DARE

The Outer Banks Chamber of Commerce

252-441-8144 outerbankschamber.com



	2013	2023*
POPULATION (000S)	34.8	37.8
EMPLOYMENT (000S)	18.8	20.2
UNEMPLOYMENT RATE	10.4%	4.0%
PER CAPITA INCOME (000S)	\$45.2	\$76.1

EMPLOYMENT BY INDUSTRY Hospitality: 23.6% Retail: 19.8%

LARGEST PRIVATE-SECTOR EMPLOYER Food Lion

LARGEST CITY/TOWN Kill Devil Hills: population 7,852

COUNTY PROPERTY TAX 40.1 cents per \$100 value

HIGHER EDUCATION College of The Albemarle

DAVIDSON

Davidson County Economic Development Commission

336-236-3233 davidsoncountyedc.com



-	2013	2023*
POPULATION (000S)	163.1	176.1
EMPLOYMENT (000S)	41.0	46.3
UNEMPLOYMENT RATE	8.9%	3.4%
PER CAPITA INCOME (000S)	\$32.4	\$48.5

EMPLOYMENT BY INDUSTRY Manufacturing: 23.0% Retail: 11.8%

LARGEST PRIVATE-SECTOR EMPLOYER Cornerstone Building Brands

LARGEST CITY/TOWN Thomasville (part): population 27,380

COUNTY PROPERTY TAX 54.0 cents per \$100 value

HIGHER EDUCATION Davidson County Community College

DAVIE

Davie County Economic Development Commission

336-751-2714 daviecountyedc.com



2013	2023*
41.2	44.3
10.1	13.5
7.9%	3.1%
\$39.6	\$60.6
	41.2 10.1 7.9%

EMPLOYMENT BY INDUSTRY Manufacturing: 26.2% Retail: 12.3%

LARGEST PRIVATE-SECTOR EMPLOYER
Ashley Furniture Industries

LARGEST CITY/TOWN Mocksville: population 6,439

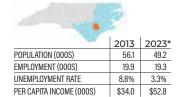
COUNTY PROPERTY TAX 73.3 cents per \$100 value

HIGHER EDUCATION
Davidson County Community College

DUPLIN

Duplin County Economic Development Commission

910-296-2180 duplinedc.com



EMPLOYMENT BY INDUSTRY Manufacturing: 30.2% Retail: 9.4%

LARGEST PRIVATE-SECTOR EMPLOYER Butterball

LARGEST CITY/TOWN Wallace (part): population 3,476

COUNTY PROPERTY TAX 73.5 cents per \$100 value

HIGHER EDUCATION
James Sprunt Community College

DURHAM

Greater Durham Chamber of Commerce

919-328-8750 durhamchambered.org



-	2013	2023
POPULATION (000S)	288.0	337.3
EMPLOYMENT (000S)	184.0	233.9
UNEMPLOYMENT RATE	6.7%	3.1%
PER CAPITA INCOME (000S)	\$41.3	\$59.1

EMPLOYMENT BY INDUSTRY Health care: 18.2% Professional services: 14.4%

LARGEST PRIVATE-SECTOR EMPLOYER Duke University

LARGEST CITY/TOWN Durham (part): population 297,556


COUNTY PROPERTY TAX 79.9 cents per \$100 value

HIGHER EDUCATION Duke University; NC Central University; Durham Technical Community College

EDGECOMBE

Carolinas Gateway Partnership 252-442-0114

252-442-0114 econdev.org



EMPLOYMENT BY INDUSTRY Manufacturing: 20.4% Government: 14.0%

LARGEST PRIVATE-SECTOR EMPLOYER Sara Lee

LARGEST CITY/TOWN Rocky Mount (part): population 15,306

COUNTY PROPERTY TAX 89.0 cents per \$100 value

HIGHER EDUCATION Edgecombe Community College

FORSYTH

Greater Winston-Salem Inc.

336-728-9200 winstonsalem.com



- 10	2013	2023*
POPULATION (000S)	360.6	393.3
EMPLOYMENT (000S)	175.6	192.1
UNEMPLOYMENT RATE	8.0%	3.5%
PER CAPITA INCOME (000S)	\$39.8	\$57.8

EMPLOYMENT BY INDUSTRY Health care: 21.7% Retail: 11.9%

LARGEST PRIVATE-SECTOR EMPLOYER Wake Forest Baptist Medical Center

LARGEST CITY/TOWN Winston-Salem: population 255,417

COUNTY PROPERTY TAX 67.8 cents per \$100 value

HIGHER EDUCATION Wake Forest University; Salem College; Winston-Salem State University; UNC School of the Arts; Forsyth Technical Community College

FRANKLIN

Franklin County Economic Development Commission

919-554-1863 franklincountync.gov



	2013	2023*
POPULATION (000S)	61.6	77.1
EMPLOYMENT (000S)	11.3	13.4
UNEMPLOYMENT RATE	7.8%	3.5%
PER CAPITA INCOME (000S)	\$30.3	\$46.3

EMPLOYMENT BY INDUSTRY Manufacturing: 19.0% Construction: 11.8%

LARGEST PRIVATE-SECTOR EMPLOYER Novozymes North America

LARGEST CITY/TOWN Louisburg: population 3,187

COUNTY PROPERTY TAX 50.5 cents per \$100 value

HIGHER EDUCATION Louisburg College; Vance-Granville Community College

GASTON

Gaston County Economic Development Commission

704-825-4046 gaston.org



	2013	2023*
POPULATION (000S)	210.4	240.9
EMPLOYMENT (000S)	67.4	77.5
UNEMPLOYMENT RATE	9.2%	3.4%
PER CAPITA INCOME (000S)	\$34.7	\$49.7

EMPLOYMENT BY INDUSTRY Manufacturing: 17.8% Health care: 16.9%

LARGEST PRIVATE-SECTOR EMPLOYER CaroMont Health

LARGEST CITY/TOWN Gastonia: population 83,983

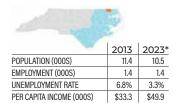
COUNTY PROPERTY TAX 59.9 cents per \$100 value

HIGHER EDUCATION Belmont Abbey College; Gaston College

GATES

Gates County Chamber of Commerce

252-435-4603 gatescountync.gov



EMPLOYMENT BY INDUSTRY Retail: 12.9% Government: 11.0%

LARGEST PRIVATE-SECTOR EMPLOYER Ashton Lewis Lumber

LARGEST CITY/TOWN Gatesville: population 261

COUNTY PROPERTY TAX 84.0 cents per \$100 value

HIGHER EDUCATION College of The Albemarle

GRAHAM

Graham County Planning and Economic Development

828-479-7984 grahamcounty.org



2013	2023*
8.6	7.7
2.1	1.9
14.8%	4.4%
\$28.2	\$41.3
	8.6 2.1 14.8%

EMPLOYMENT BY INDUSTRY Construction: 19.3% Hospitality: 16.2%

Largest private-sector employer Crisp & Crisp

LARGEST CITY/TOWN
Robbinsville: population 565

COUNTY PROPERTY TAX 59.0 cents per \$100 value

HIGHER EDUCATION
Tri-County Community College

GRANVILLE

Granville County Economic Development

919-693-5911 granvillecounty.org



	2013	2023*
POPULATION (000S)	57.5	62.2
EMPLOYMENT (000S)	20.3	20.4
UNEMPLOYMENT RATE	8.7%	3.0%
PER CAPITA INCOME (000S)	\$32.4	\$46.9

EMPLOYMENT BY INDUSTRY Health care: 21.7% Manufacturing: 18.9%

LARGEST PRIVATE-SECTOR EMPLOYER Food Lion

LARGEST CITY/TOWN Oxford: population 8,986

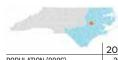
COUNTY PROPERTY TAX 63.1 cents per \$100 value

HIGHER EDUCATION Vance-Granville Community College

GREENE

North Carolina Global TransPark Economic Region

252-775-6180 ncgtpedr.com



1		
	2013	2023*
POPULATION (000S)	20.8	19.9
EMPLOYMENT (000S)	4.0	4.5
UNEMPLOYMENT RATE	8.8%	2.9%
PER CAPITA INCOME (000S)	\$29.2	\$39.0

EMPLOYMENT BY INDUSTRY Government: 25.4% Health care: 12.1%

LARGEST PRIVATE-SECTOR EMPLOYER HWY 55 Burgers, Shakes & Fries

LARGEST CITY/TOWN Snow Hill: population 1,447

COUNTY PROPERTY TAX 78.6 cents per \$100 value

HIGHER EDUCATION Lenoir Community College

GUILFORD

Greensboro Chamber of Commerce 336-387-8310, greensboro.org

High Point Economic Development Corp. 336-883-3116, highpointnc.gov



100	2013	2023*
POPULATION (000S)	507.7	550.5
EMPLOYMENT (000S)	267.2	287.1
UNEMPLOYMENT RATE	8.7%	3.9%
PER CAPITA INCOME (000S)	\$38.5	\$55.0

EMPLOYMENT BY INDUSTRY Health care: 13.0% Retail: 11.3%

LARGEST PRIVATE-SECTOR EMPLOYER

LARGEST CITY/TOWN Greensboro: population 302,756

COUNTY PROPERTY TAX 73.1 cents per \$100 value

HIGHER EDUCATION Bennett, Guilford and Greensboro colleges; High Point and NC A&T State universities; UNC Greensboro; Guilford Technical Community

HALIFAX

Halifax County Economic **Development Commission**

252-519-2630 halifaxdevelopment.com

	2013	2023*
POPULATION (000S)	52.7	46.8
EMPLOYMENT (000S)	16.0	15.1
UNEMPLOYMENT RATE	12.3%	5.2%
PER CAPITA INCOME (000S)	\$31.3	\$44.8

EMPLOYMENT BY INDUSTRY Health care: 16.7% Manufacturing: 15.2%

LARGEST PRIVATE-SECTOR EMPLOYER Resers Fine Foods

LARGEST CITY/TOWN Roanoke Rapids: population 14,662

COUNTY PROPERTY TAX 70.0 cents per \$100 value

HIGHER EDUCATION Halifax Community College

HARNETT

Harnett County Economic Development

910-893-7524 harnettedc.org



94	2013	2023*
POPULATION (000S)	122.7	141.5
EMPLOYMENT (000S)	22.4	27.7
UNEMPLOYMENT RATE	9.6%	3.9%
PER CAPITA INCOME (000S)	\$30.2	\$44.2

EMPLOYMENT BY INDUSTRY Retail: 17.7% Health care: 12.4%

LARGEST PRIVATE-SECTOR EMPLOYER

LARGEST CITY/TOWN Dunn: population 8606

COUNTY PROPERTY TAX 59.1 cents per \$100 value

HIGHER EDUCATION Campbell University; Central Carolina Community College

HAYWOOD

Haywood County Economic Development Council

828-456-3021 haywoodchamber.com



	2013	2023*
POPULATION (000S)	59.2	63.7
EMPLOYMENT (000S)	16.5	17.5
UNEMPLOYMENT RATE	7.5%	3.0%
PER CAPITA INCOME (000S)	\$33.4	\$50.9

EMPLOYMENT BY INDUSTRY Retail: 19.2% Hospitality: 14.9%

LARGEST PRIVATE-SECTOR EMPLOYER Haywood Regional Medical Center

LARGEST CITY/TOWN Waynesville: population 10,646

COUNTY PROPERTY TAX 55.0 cents per \$100 value

HIGHER EDUCATION Haywood Community College

HENDERSON

HendersonCountyPartnership for Economic Development

828-692-6373 gohendersoncountync.org



	2013	2023*
POPULATION (000S)	108.2	120.2
EMPLOYMENT (000S)	35.0	42.6
UNEMPLOYMENT RATE	6.2%	2.9%
PER CAPITA INCOME (000S)	\$35.9	\$55.2

EMPLOYMENT BY INDUSTRY Health care: 18.7% Retail: 13.1%

LARGEST PRIVATE-SECTOR EMPLOYER AdventHealth Hendersonville

LARGEST CITY/TOWN Hendersonville: population 16,830

COUNTY PROPERTY TAX 43.1 cents per \$100 value

HIGHER EDUCATION Blue Ridge Community College

HERTFORD

Hertford County Economic Development

252-358-7801 hertfordcountync.gov



1		
	2013	2023*
POPULATION (000S)	24.0	19.7
EMPLOYMENT (000S)	9.0	8.5
UNEMPLOYMENT RATE	9.6%	4.7%
PER CAPITA INCOME (000S)	\$27.9	\$41.5

EMPLOYMENT BY INDUSTRY Health care: 24.5% Retail: 18.2%

LARGEST PRIVATE-SECTOR EMPLOYER Duck Thru

LARGEST CITY/TOWN Ahoskie: population 4,658

COUNTY PROPERTY TAX 84.0 cents per \$100 value

HIGHER EDUCATION Chowan University; Roanoke-Chowan Community College

HOKE

Raeford Hoke Economic **Development Commission**

910-875-6113 hokecounty.net



	2013	2023*
POPULATION (000S)	49.9	55.4
EMPLOYMENT (000S)	10.7	9.0
UNEMPLOYMENT RATE	8.9%	4.4%
PER CAPITA INCOME (000S)	\$28.6	\$41.2

EMPLOYMENT BY INDUSTRY Health care: 21.2% Manufacturing: 18.9%

LARGEST PRIVATE-SECTOR EMPLOYER Butterball

LARGEST CITY/TOWN Raeford: population 4,673

COUNTY PROPERTY TAX 73.0 cents per \$100 value

HIGHER EDUCATION Sandhills Community College

HYDE

Hyde County Office of Planning and Economic Development

252-926-4178 hydecountync.gov



- 4		
	2013	2023*
POPULATION (000S)	5.6	4.5
EMPLOYMENT (000S)	2.2	1.7
JNEMPLOYMENT RATE	9.8%	5.8%
PER CAPITA INCOME (000S)	\$35.0	\$48.6

EMPLOYMENT BY INDUSTRY Government: 19.6% Hospitality: 18.2%

LARGEST PRIVATE-SECTOR EMPLOYER Illinois Tool Works

LARGEST CITY/TOWN Swan Quarter, unincorporated

COUNTY PROPERTY TAX 92.0 cents per \$100 value

HIGHER EDUCATION Beaufort County Community College

IREDELL

Iredell Economic Development Corp.

704-663-1898 iredelledc.com



	2013	2023*
POPULATION (000S)	165.7	202.8
EMPLOYMENT (000S)	65.4	82.5
UNEMPLOYMENT RATE	8.4%	3.2%
PER CAPITA INCOME (000S)	\$41.5	\$64.4

EMPLOYMENT BY INDUSTRY Retail: 14.6% Manufacturing: 14.0%

LARGEST PRIVATE-SECTOR EMPLOYER
Lowe's

LARGEST CITY/TOWN Mooresville: population 56,517

COUNTY PROPERTY TAX 50.0 cents per \$100 value

HIGHER EDUCATION Mitchell Community College

JACKSON

Jackson County Office of Economic Development, 828-631-2240

jacksonthrive.jacksonnc.org

Jackson County Chamber of Commerce 828-586-2155, mountainlovers.com



- 10	2013	2023*
POPULATION (000S)	40.6	43.2
EMPLOYMENT (000S)	12.5	14.5
UNEMPLOYMENT RATE	8.1%	3.6%
PER CAPITA INCOME (000S)	\$27.2	\$44.9

EMPLOYMENT BY INDUSTRY Education: 21.1% Hospitality: 17.4%

LARGEST PRIVATE-SECTOR EMPLOYER Harris Regional Hospital

LARGEST CITY/TOWN Sylva: population 2,518

COUNTY PROPERTY TAX 38.0 cents per \$100 value

HIGHER EDUCATION Western Carolina University; Southwestern Community College

JOHNSTON

Johnston County Economic Development

919-205-1232 growwithjoco.com



	2013	2023*
POPULATION (000S)	178.0	240.8
EMPLOYMENT (000S)	42.5	58.6
UNEMPLOYMENT RATE	7.3%	3.2%
PER CAPITA INCOME (000S)	\$33.6	\$49.7

EMPLOYMENT BY INDUSTRY Manufacturing: 13.8% Retail: 13.5%

LARGEST PRIVATE-SECTOR EMPLOYER

LARGEST CITY/TOWN Clayton (part): population 30,151

COUNTY PROPERTY TAX 67.0 cents per \$100 value

HIGHER EDUCATION
Johnston Community College

JONES

Jones County Economic Development

252-448-1315 jonescountync.gov



2013	2023*
10.1	9.1
1.7	1.6
8.9%	3.2%
\$37.0	\$48.6
	10.1 1.7 8.9%

EMPLOYMENT BY INDUSTRY Health care: 20.1% Government: 11.9%

LARGEST PRIVATE-SECTOR EMPLOYER Brookstone Living Center

LARGEST CITY/TOWN Maysville: population 823

COUNTY PROPERTY TAX 74.0 cents per \$100 value

HIGHER EDUCATION Lenoir Community College

LEE

Sanford Area Growth Alliance

919-774-8439 growsanfordnc.com



	2013	2023*
POPULATION (000S)	59.4	66.6
EMPLOYMENT (000S)	24.3	25.8
UNEMPLOYMENT RATE	10.5%	4.0%
PER CAPITA INCOME (000S)	\$33.4	\$49.6

EMPLOYMENT BY INDUSTRY Manufacturing: 26.6% Retail: 13.1%

LARGEST PRIVATE-SECTOR EMPLOYER Caterpillar

LARGEST CITY/TOWN Sanford: population 32,371

COUNTY PROPERTY TAX 65.0 cents per \$100 value

HIGHER EDUCATION Central Carolina Community College

LENOIR

North Carolina Global TransPark Economic Development Region

252-775-6180 ncgtpedr.com



	2013	2023
POPULATION (000S)	58.2	53.8
EMPLOYMENT (000S)	27.9	29.0
UNEMPLOYMENT RATE	9.2%	3.4%
PER CAPITA INCOME (000S)	\$34.7	\$51.0

EMPLOYMENT BY INDUSTRY Manufacturing: 27.7% Health care: 16.3%

LARGEST PRIVATE-SECTOR EMPLOYER Sanderson Farms

LARGEST CITY/TOWN Kinston: population 19,242

COUNTY PROPERTY TAX 84.5 cents per \$100 value

HIGHER EDUCATION Lenoir Community College

LINCOLN

Lincoln Economic Development Association

704-732-1511 lincolneda.org



	2013	2023*
POPULATION (000S)	78.7	95.4
EMPLOYMENT (000S)	20.8	27.4
UNEMPLOYMENT RATE	8.8%	3.0%
PER CAPITA INCOME (000S)	\$36.3	\$58.2

EMPLOYMENT BY INDUSTRY Manufacturing: 17.9% Retail: 13.2%

LARGEST PRIVATE-SECTOR EMPLOYER Walmart

LARGEST CITY/TOWN Lincolnton: population 11,764

COUNTY PROPERTY TAX 49.9 cents per \$100 value

HIGHER EDUCATION Gaston College

MACON

Macon County Economic Development Commission

828-369-2306 maconedc.com



	2013	2023*
POPULATION (000S)	34.2	38.1
EMPLOYMENT (000S)	10.6	12.4
UNEMPLOYMENT RATE	9.5%	3.2%
PER CAPITA INCOME (000S)	\$32.6	\$48.3

EMPLOYMENT BY INDUSTRY Retail: 17.4% Hospitality: 15.7%

LARGEST PRIVATE-SECTOR EMPLOYER Drake Software

LARGEST CITY/TOWN Franklin: population 4,297

COUNTY PROPERTY TAX 27.0 cents per \$100 value

HIGHER EDUCATION Southwestern Community College

MADISON

Madison County Economic Development Board

828-649-3766 investinmadison.com



	2013	2023*
POPULATION (000S)	21.1	21.3
EMPLOYMENT (000S)	3.8	4.2
UNEMPLOYMENT RATE	7.2%	3.2%
PER CAPITA INCOME (000S)	\$28.0	\$44.5

EMPLOYMENT BY INDUSTRY Health care: 13.4% Retail: 12.8%

LARGEST PRIVATE-SECTOR EMPLOYER Ingles Markets

LARGEST CITY/TOWN Mars Hill: population 2,239

COUNTY PROPERTY TAX 36.0 cents per \$100 value

HIGHER EDUCATION Mars Hill College; Asheville-Buncombe Technical Community College

MARTIN

Martin County Economic Development Corp.

252-789-4904 martincountyedc.com

	2013	2023*
POPULATION (000S)	23.4	21.1
EMPLOYMENT (000S)	7.1	6.1
UNEMPLOYMENT RATE	10.1%	4.4%
PER CAPITA INCOME (000S)	\$30.6	\$42.6

EMPLOYMENT BY INDUSTRY Retail: 17.1% Health care: 14.6%

LARGEST PRIVATE-SECTOR EMPLOYER Snacks Holdings

LARGEST CITY/TOWN
Williamston: population 5,019

COUNTY PROPERTY TAX 81.0 cents per \$100 value

HIGHER EDUCATION
Martin Community College

MCDOWELL

McDowell Economic Development Association Inc.

828-652-9391 mcdowellgov.com



	2013	2023*
POPULATION (000S)	44.7	44.4
EMPLOYMENT (000S)	14.9	15.6
UNEMPLOYMENT RATE	9.6%	3.2%
PER CAPITA INCOME (000S)	\$28.1	\$44.0

EMPLOYMENT BY INDUSTRY Manufacturing: 31.5% Retail: 13.7%

LARGEST PRIVATE-SECTOR EMPLOYER Baxter International

LARGEST CITY/TOWN Marion: population 7,718

COUNTY PROPERTY TAX 56.8 cents per \$100 value

HIGHER EDUCATION McDowell Technical Community College

MECKLENBURG

Charlotte Regional Business Alliance

704-378-1300 charlotteregion.com



	2013	2023*
POPULATION (000S)	991.6	1,166.6
EMPLOYMENT (000S)	585.9	780.5
UNEMPLOYMENT RATE	8.5%	3.4%
PER CAPITA INCOME (000S)	\$48.9	\$76.4

EMPLOYMENT BY INDUSTRY Health care: 11.8% Finance and insurance: 10.8%

LARGEST PRIVATE-SECTOR EMPLOYER Wells Fargo Bank

LARGEST CITY/TOWN Charlotte: population 911,609

COUNTY PROPERTY TAX 48.3 cents per \$100 value

HIGHER EDUCATION Davidson College; Johnson C Smith, Johnson & Wales, Pfeiffer and Queens universities; UNC Charlotte; Central Piedmont Community College

MITCHELL

Mitchell County Economic Development Commission

828-537-1690 mitchellcountyedc.org



	2013	2023*
POPULATION (000S)	15.3	14.8
EMPLOYMENT (000S)	5.0	5.0
UNEMPLOYMENT RATE	11.5%	3.6%
PER CAPITA INCOME (000S)	\$30.6	\$44.0

EMPLOYMENT BY INDUSTRY Health care: 16.7% Retail: 14.8%

LARGEST PRIVATE-SECTOR EMPLOYER Sibelco North America

LARGEST CITY/TOWN Spruce Pine: population 2,173

COUNTY PROPERTY TAX 56.0 cents per \$100 value

HIGHER EDUCATION
Mayland Community College

MONTGOMERY

Montgomery County Economic Development

910-576-4221, ext. 1308 montgomerycountync.com



2013	2023
26.9	25.5
9.0	9.1
9.4%	3.6%
\$29.2	\$46.8
	26.9 9.0 9.4%

EMPLOYMENT BY INDUSTRY Manufacturing: 30.7% Health care: 11.7%

LARGEST PRIVATE-SECTOR EMPLOYER Jordan Lumber & Supply

LARGEST CITY/TOWN Troy: population 2,998

COUNTY PROPERTY TAX 61.5 cents per \$100 value

HIGHER EDUCATION
Montgomery Community College

MOORE

Moore County Economic Development Partnership

910-246-0311 moorecountyedp.org



	2013	2023*
POPULATION (000S)	90.8	108.3
EMPLOYMENT (000S)	32.1	38.6
UNEMPLOYMENT RATE	8.1%	3.4%
PER CAPITA INCOME (000S)	\$44.2	\$62.9

EMPLOYMENT BY INDUSTRY Health care: 25.1% Hospitality: 15.1%

LARGEST PRIVATE-SECTOR EMPLOYER FirstHealth of the Carolinas

LARGEST CITY/TOWN Pinehurst: population 18,885

COUNTY PROPERTY TAX 31.0 cents per \$100 value

HIGHER EDUCATION Sandhills Community College

NASH

Nash County Economic Development

252-462-2737, selectnashnc.com



	2013	2023*
POPULATION (000S)	94.1	97.3
EMPLOYMENT (000S)	36.4	39.2
UNEMPLOYMENT RATE	11.2%	4.6%
PER CAPITA INCOME (000S)	\$35.1	\$50.7

EMPLOYMENT BY INDUSTRY Manufacturing: 20.2% Health care: 13.6%

LARGEST PRIVATE-SECTOR EMPLOYER Hospira

LARGEST CITY/TOWN Rocky Mount (part): population 40,121

COUNTY PROPERTY TAX 63.0 cents per \$100 value


HIGHER EDUCATION N.C. Wesleyan College; Nash Community College

NEW HANOVER

Wilmington Business Development

910-763-8414

wilmingtonbusinessdevelopment.com



EMPLOYMENT BY INDUSTRY Health care:16.9% Hospitality: 12.9%

LARGEST PRIVATE-SECTOR EMPLOYER Novant Health New Hanover Regional Medical Center

LARGEST CITY/TOWN Wilmington: population 123,756

COUNTY PROPERTY TAX 45.0 cents per \$100 value

HIGHER EDUCATION UNC Wilmington; Cape Fear Community College

NORTHAMPTON

16.2

5.0

4.6%

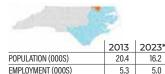
\$47.6

9.9%

\$30.4

Northampton County Economic **Development Commission**

252-534-1092 northamptonnc.com



EMPLOYMENT BY INDUSTRY Retail: 18.0% Wholesale: 16.1%

LARGEST PRIVATE-SECTOR EMPLOYER Meherrin Agricultural & Chemical

LARGEST CITY/TOWN Gaston: population 962

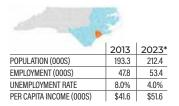
COUNTY PROPERTY TAX 83.0 cents per \$100 value

HIGHER EDUCATION Halifax Community College; Roanoke-Chowan Community College

ONSLOW

Jacksonville Onslow **Economic Development**

910-939-7023 joednc.com



EMPLOYMENT BY INDUSTRY Retail: 19.9% Hospitality: 16.5%

LARGEST PRIVATE-SECTOR EMPLOYER

LARGEST CITY/TOWN Jacksonville: population 72,543

COUNTY PROPERTY TAX 65.5 cents per \$100 value

HIGHER EDUCATION Coastal Carolina Community College

ORANGE

UNEMPLOYMENT RATE

PER CAPITA INCOME (000S)

Orange County Economic Development

919-245-2326 orangecountync.gov



707	2013	2023
POPULATION (000S)	139.8	150.2
EMPLOYMENT (000S)	63.8	77.8
UNEMPLOYMENT RATE	5.5%	2.9%
PER CAPITA INCOME (000S)	\$51.4	\$77.6

EMPLOYMENT BY INDUSTRY Education: 28.4% Health care: 25.5%

LARGEST PRIVATE-SECTOR EMPLOYER NC Health

LARGEST CITY/TOWN Chapel Hill (part): population 60,375

COUNTY PROPERTY TAX 86.3 cents per \$100 value

HIGHER EDUCATION UNC Chapel Hill; Durham Technical Community College

PAMLICO

Pamlico County Office of **Economic Development**

252-745-3081 pamlicocounty.org



\$37.4

\$52.3

EMPLOYMENT BY INDUSTRY Retail: 16.5% Health care: 14.3%

LARGEST PRIVATE-SECTOR EMPLOYER YMCA of the Triangle

LARGEST CITY/TOWN Bayboro: population 1,135

COUNTY PROPERTY TAX 64.5 cents per \$100 value

HIGHER EDUCATION Pamlico Community College

PASOUOTANK

Elizabeth City Pasquotank County **Economic Development Commission**

252-338-0169

elizabethcitypasquotankedc.com



	2013	2023
POPULATION (000S)	39.3	41.0
EMPLOYMENT (000S)	15.5	15.9
UNEMPLOYMENT RATE	10.3%	4.1%
PER CAPITA INCOME (000S)	\$33.8	\$47.2
TEITOM TINTINGOME (GGGG)	ψοσιο	Ψ 1712

EMPLOYMENT BY INDUSTRY Health care: 19.3% Retail: 15.4%

LARGEST PRIVATE-SECTOR EMPLOYER Sentara Healthcare

LARGEST CITY/TOWN Elizabeth City (part): population 19,604

COUNTY PROPERTY TAX 62.0 cents per \$100 value

HIGHER EDUCATION Elizabeth City State University; College of The Albemarle

PENDER

Wilmington **Business Development**

910-763-8414

wilmingtonbusinessdevelopment.com



EMPLOYMENT BY INDUSTRY Retail: 14.1% Health care: 12.4%

LARGEST PRIVATE-SECTOR EMPLOYER Walmart

LARGEST CITY/TOWN Surf City (part): population 4,421

COUNTY PROPERTY TAX 73.8 cents per \$100 value

HIGHER EDUCATION Cape Fear Community College

PERQUIMANS

Perquimans County Economic Development

252-426-8484 perquimansecon.com



	2013	2023*
POPULATION (000S)	13.5	13.2
EMPLOYMENT (000S)	1.9	2.4
UNEMPLOYMENT RATE	9.4%	4.0%
PER CAPITA INCOME (000S)	\$34.9	\$53.4

EMPLOYMENT BY INDUSTRY Government: 13.2% Retail: 12.7%

LARGEST PRIVATE-SECTOR EMPLOYER Food Lion

LARGEST CITY/TOWN Hertford: population 1,968

COUNTY PROPERTY TAX 52.0 cents per \$100 value

HIGHER EDUCATION College of The Albemarle

PERSON

Person County Economic Development Commission

336-597-1752 personcountyedc.com



	2013	2023*
POPULATION (000S)	38.7	39.2
EMPLOYMENT (000S)	9.5	9.5
UNEMPLOYMENT RATE	8.9%	3.5%
PER CAPITA INCOME (000S)	\$32.4	\$45.3

EMPLOYMENT BY INDUSTRY Retail: 16.9% Manufacturing: 14.7%

LARGEST PRIVATE-SECTOR EMPLOYER GKN Automotive Components

LARGEST CITY/TOWN Roxboro: population 8,127

COUNTY PROPERTY TAX 72.3 cents per \$100 value

HIGHER EDUCATION Piedmont Community College

PITT

Pitt County Economic Development

252-902-2079 growpittcountync.com



EMPLOYMENT BY INDUSTRY Health care: 24.1% Education: 13.0%

LARGEST PRIVATE-SECTOR EMPLOYER Patheon Manufacturing Services

LARGEST CITY/TOWN Greenville: population 92, 136

COUNTY PROPERTY TAX 56.6 cents per \$100 value

HIGHER EDUCATION East Carolina University; Pitt Community College

POLK

Polk County Office of Economic Development

828-894-2895 polkedc.com



	2013	2023*
POPULATION (000S)	19.9	19.6
EMPLOYMENT (000S)	5.0	5.4
UNEMPLOYMENT RATE	6.3%	3.3%
PER CAPITA INCOME (000S)	\$37.0	\$61.5

EMPLOYMENT BY INDUSTRY Health care: 25.5% Hospitality: 9.5%

LARGEST PRIVATE-SECTOR EMPLOYER Tryon International Equestrian Center

LARGEST CITY/TOWN Tryon: population 1,564

COUNTY PROPERTY TAX 53.4 cents per \$100 value

HIGHER EDUCATION
Isothermal Community College

RANDOLPH

\$35.7

\$53.5

Randolph County Economic Development Corp.

336-626-2233 rcedc.com

PER CAPITA INCOME (000S)



-	2013	2023*
POPULATION (000S)	142.1	145.7
EMPLOYMENT (000S)	43.5	42.5
UNEMPLOYMENT RATE	8.6%	3.6%
PER CAPITA INCOME (000S)	\$31.1	\$46.7

EMPLOYMENT BY INDUSTRY Manufacturing: 26.7% Retail: 10.8%

LARGEST PRIVATE-SECTOR EMPLOYER Randolph Health

LARGEST CITY/TOWN Asheboro: population 27,819

COUNTY PROPERTY TAX 50.0 cents per \$100 value

HIGHER EDUCATION Randolph Community College

RICHMOND

Richmond County Economic Development Corp.

910-997-8190 richmondnced.com



	2013	2023*
POPULATION (000S)	45.3	42.5
EMPLOYMENT (000S)	13.3	14.3
UNEMPLOYMENT RATE	11.4%	4.6%
PER CAPITA INCOME (000S)	\$29.9	\$46.0

EMPLOYMENT BY INDUSTRY Manufacturing: 23.3% Health care: 14.4%

LARGEST PRIVATE-SECTOR EMPLOYER Perdue Farms

LARGEST CITY/TOWN Rockingham: population 8,943

COUNTY PROPERTY TAX 75.0 cents per \$100 value

HIGHER EDUCATION
Richmond Community College

ROBESON

Robeson County Office of Economic Development

910-739-7584 robesoncountyoed.org



	2013	2023
POPULATION (000S)	129.4	117.6
EMPLOYMENT (000S)	38.1	38.1
UNEMPLOYMENT RATE	12.0%	5.0%
PER CAPITA INCOME (000S)	\$27.0	\$41.1

EMPLOYMENT BY INDUSTRY Health care: 18.9% Manufacturing: 18.3%

LARGEST PRIVATE-SECTOR EMPLOYER Mountaire Farms

LARGEST CITY/TOWN Lumberton: population 19,168

COUNTY PROPERTY TAX 75.0 cents per \$100 value

HIGHER EDUCATION UNC Pembroke; Robeson Community College

ROCKINGHAM

Rockingham County Center for Economic Development, Small Business & Tourism

336-342-8138 rockinghamcountync.gov



-	2013	2023*
POPULATION (000S)	91.9	91.6
EMPLOYMENT (000S)	25.9	24.6
UNEMPLOYMENT RATE	9.8%	4.0%
PER CAPITA INCOME (000S)	\$31.5	\$45.3

EMPLOYMENT BY INDUSTRY Manufacturing: 20.5% Retail: 15.9%

LARGEST PRIVATE-SECTOR EMPLOYER Walmart

LARGEST CITY/TOWN Eden: population 15,390

COUNTY PROPERTY TAX 58.0 cents per \$100 value

HIGHER EDUCATION Rockingham Community College

ROWAN

Rowan EDC Partnership for Economic Development

704-637-5526 rowanedc.com



	2013	2023*
POPULATION (000S)	139.1	152.1
EMPLOYMENT (000S)	44.1	50.8
UNEMPLOYMENT RATE	8.6%	3.4%
PER CAPITA INCOME (000S)	\$31.1	\$47.0

EMPLOYMENT BY INDUSTRY Health care: 15.4% Retail: 13.1%

LARGEST PRIVATE-SECTOR EMPLOYER Food Lion

LARGEST CITY/TOWN Salisbury: population 37,805

COUNTY PROPERTY TAX 58.0 cents per \$100 value

HIGHER EDUCATION Catawba College; Livingstone College; Rowan-Cabarrus Community College

RUTHERFORD

Rutherford County Economic Development

828-287-6200 rutherfordncedc.com



	2013	2023*
POPULATION (000S)	66.3	64.4
EMPLOYMENT (000S)	18.0	18.3
UNEMPLOYMENT RATE	11.7%	4.6%
PER CAPITA INCOME (000S)	\$28.3	\$42.5

EMPLOYMENT BY INDUSTRY Retail: 14.8% Manufacturing: 14.4%

LARGEST PRIVATE-SECTOR EMPLOYER Walmart

LARGEST CITY/TOWN Forest City: population 7,394

COUNTY PROPERTY TAX 45.4 cents per \$100 value

HIGHER EDUCATION
Isothermal Community College

SAMPSON

Sampson County Economic Development Commission

910-592-8921 sampsonedc.com



	2013	2023
POPULATION (000S)	62.6	59.4
EMPLOYMENT (000S)	18.5	17.1
UNEMPLOYMENT RATE	7.6%	3.5%
PER CAPITA INCOME (000S)	\$33.8	\$46.8

EMPLOYMENT BY INDUSTRY Manufacturing: 17.3% Retail: 13.3%

LARGEST PRIVATE-SECTOR EMPLOYER Smithfield Foods

LARGEST CITY/TOWN Clinton: population 8540

COUNTY PROPERTY TAX 62.5 cents per \$100 value

HIGHER EDUCATION Sampson Community College

SCOTLAND

Scotland County Economic Development Corp.

910-266-4326 scotlandcountyedc.org



	2013	2023*
POPULATION (000S)	35.7	33.3
EMPLOYMENT (000S)	11.6	11.8
UNEMPLOYMENT RATE	15.4%	6.3%
PER CAPITA INCOME (000S)	\$28.1	\$41.1

EMPLOYMENT BY INDUSTRY Manufacturing: 19.3% Health care: 19.2%

LARGEST PRIVATE-SECTOR EMPLOYER Scotland Memorial Hospital

LARGEST CITY/TOWN Laurinburg: population 14,987

COUNTY PROPERTY TAX 99.0 cents per \$100 value

HIGHER EDUCATION St. Andrews University; Richmond Community College

STANLY

Stanly County Economic Development Commission

704-986-3682 stanlyedc.com



	2013	2023
POPULATION (000S)	60.1	63.8
EMPLOYMENT (000S)	18.6	21.8
UNEMPLOYMENT RATE	8.2%	3.0%
PER CAPITA INCOME (000S)	\$31.8	\$48.2

EMPLOYMENT BY INDUSTRY Waste management: 17.1% Manufacturing: 15.2%

LARGEST PRIVATE-SECTOR EMPLOYER

LARGEST CITY/TOWN Albemarle: population 17,058

COUNTY PROPERTY TAX 61.0 cents per \$100 value

HIGHER EDUCATION Pfeiffer University; Stanly Community College

STOKES

Stokes County Economic Development

336-593-2497 stokesedc.com



-	2013	2023*
POPULATION (000S)	45.9	45.6
EMPLOYMENT (000S)	6.7	7.5
UNEMPLOYMENT RATE	7.5%	3.1%
PER CAPITA INCOME (000S)	\$30.5	\$46.4

EMPLOYMENT BY INDUSTRY Retail: 17.2% Education: 14.0%

LARGEST PRIVATE-SECTOR EMPLOYER Walmart

LARGEST CITY/TOWN King (part): population 6,980

COUNTY PROPERTY TAX 71.0 cents per \$100 value

HIGHER EDUCATION Forsyth Technical Community College

SURRY

Surry County Economic Development Partnership

336-401-9900 surryedp.com



-	2013	2023*
POPULATION (000S)	72.3	71.2
EMPLOYMENT (000S)	27.2	28.7
UNEMPLOYMENT RATE	9.0%	3.2%
PER CAPITA INCOME (000S)	\$31.9	\$48.8

EMPLOYMENT BY INDUSTRY Health care: 14.8% Retail: 14.6%

Largest private-sector employer Pike Electric

LARGEST CITY/TOWN
Mount Airy: population 10,664

COUNTY PROPERTY TAX 55.2 cents per \$100 value

HIGHER EDUCATION Surry Community College

SWAIN

Swain County Economic Development

828-488-9273 swaincountync.gov



100	2013	2023*
POPULATION (000S)	14.4	13.9
EMPLOYMENT (000S)	8.7	10.8
UNEMPLOYMENT RATE	12.2%	2.9%
PER CAPITA INCOME (000S)	\$32.1	\$51.5

EMPLOYMENT BY INDUSTRY Arts & Entertainment: 40.1% Government: 23.0%

LARGEST PRIVATE-SECTOR EMPLOYER Cherokee Boys Club

LARGEST CITY/TOWN Bryson City: population 1,500

COUNTY PROPERTY TAX 41.0 cents per \$100 value

HIGHER EDUCATION Southwestern Community College

TRANSYLVANIA

Transylvania Economic Alliance

828-393-4130 transylvanianc.org



100	2013	2023
POPULATION (000S)	32.5	33.0
EMPLOYMENT (000S)	8.3	9.6
UNEMPLOYMENT RATE	8.5%	3.2%
PER CAPITA INCOME (000S)	\$32.9	\$55.4

EMPLOYMENT BY INDUSTRY Retail: 15.3% Health care: 15.1%

LARGEST PRIVATE-SECTOR EMPLOYER Transylvania Regional Hospital

LARGEST CITY/TOWN Brevard: population 7,843

COUNTY PROPERTY TAX 60.3 cents per \$100 value

HIGHER EDUCATION Brevard College; Blue Ridge Community College

TYRRELL

Tyrrell County **Economic Development**

252-796-1371 tyrrellcounty.org



2023* POPULATION (000S) 4.0 3.3 EMPLOYMENT (000S) 1.2 0.9 UNEMPLOYMENT RATE 5.1% 9.1% PER CAPITA INCOME (000S) \$31.6 \$45.1

EMPLOYMENT BY INDUSTRY Government: 18.8% Retail: 13.0%

LARGEST PRIVATE-SECTOR EMPLOYER ASK Staffing

LARGEST CITY/TOWN Columbia: population 596

COUNTY PROPERTY TAX 95.0 cents per \$100 value

HIGHER EDUCATION Beaufort County Community College

UNION

Monroe-Union County Economic EMPLOYMENT BY INDUSTRY **Development Commission**

704-282-5780 developunion.com



100	2013	2023*
POPULATION (000S)	210.9	257.1
EMPLOYMENT (000S)	55.4	72.1
UNEMPLOYMENT RATE	7.2%	3.0%
PER CAPITA INCOME (000S)	\$41.8	\$67.6

Manufacturing: 16.4% Construction: 13.3%

LARGEST PRIVATE-SECTOR EMPLOYER

LARGEST CITY/TOWN Indian Trail: population 43740

COUNTY PROPERTY TAX 58.8 cents per \$100 value

ATI Specialty Materials

HIGHER EDUCATION Wingate University; South Piedmont Community College

VANCE

Henderson-Vance County Economic Development Corp.

252-492-2094 vancecountyedc.com



	2013	2023*
POPULATION (000S)	44.0	41.0
EMPLOYMENT (000S)	14.4	14.2
UNEMPLOYMENT RATE	11.7%	5.4%
PER CAPITA INCOME (000S)	\$30.3	\$43.4

EMPLOYMENT BY INDUSTRY Retail: 15.0% Health care: 14.3%

LARGEST PRIVATE-SECTOR EMPLOYER

LARGEST CITY/TOWN Henderson: population 14,454

COUNTY PROPERTY TAX 71.3 cents per \$100 value

HIGHER EDUCATION Vance-Granville Community College

WAKE

Wake County Economic Development

919-664-7000 raleigh-wake.org



	2013	2023*
POPULATION (000S)	972.5	1,189.6
EMPLOYMENT (000S)	474.0	639.9
UNEMPLOYMENT RATE	6.6%	3.0%
PER CAPITA INCOME (000S)	\$48.3	\$76.4

EMPLOYMENT BY INDUSTRY Professional services: 12.0% Health care: 11.4%

LARGEST PRIVATE-SECTOR EMPLOYER WakeMed Health & Hospitals

LARGEST CITY/TOWN Raleigh (part): population 488,279

COUNTY PROPERTY TAX 51.4 cents per \$100 value

HIGHER EDUCATION Meredith College; William Peace University; St. Augustine's University; Shaw University; N.C. State University; Wake Technical Community College

WARREN

Warren County **Economic Development**

252-257-3115 warrencountync.org



	2013	2023*
POPULATION (000S)	20.2	18.7
EMPLOYMENT (000S)	3.5	2.9
UNEMPLOYMENT RATE	11.0%	5.4%
PER CAPITA INCOME (000S)	\$25.5	\$3.6

EMPLOYMENT BY INDUSTRY Government: 19.4% Education: 14.6%

LARGEST PRIVATE-SECTOR EMPLOYER Glen Raven

LARGEST CITY/TOWN Norlina: population 907

COUNTY PROPERTY TAX 81.0 cents per \$100 value

HIGHER EDUCATION Vance-Granville Community College

WASHINGTON

Washington County **Economic Development**

252-793-5823 washconc.org



EMPLOYMENT BY INDUSTRY Manufacturing: 20.6% Health care: 15.9%

LARGEST PRIVATE-SECTOR EMPLOYER Domtar Paper

LARGEST CITY/TOWN Plymouth: population 3,163

COUNTY PROPERTY TAX 85.0 cents per \$100 value

HIGHER EDUCATION Beaufort County Community College; Martin Community College

WATAUGA

Watauga Economic **Development Commission**

828-264-2225 boonechamber.com



94	2013	2023*
POPULATION (000S)	51.8	56.6
EMPLOYMENT (000S)	21.4	25.1
UNEMPLOYMENT RATE	7.5%	3.0%
PER CAPITA INCOME (000S)	\$30.3	\$48.4

EMPLOYMENT BY INDUSTRY Hospitality: 17.7% Health care: 15.3%

LARGEST PRIVATE-SECTOR EMPLOYER Appalachian Regional Healthcare System

LARGEST CITY/TOWN Boone: population 20,022

COUNTY PROPERTY TAX 31.8 cents per \$100 value

HIGHER EDUCATION Appalachian State University - Boone and Hickory; Caldwell Community College and Technical Institute

WAYNE

North Carolina Global TransPark **Economic Development Region** 252-775-6180

ncgtpedr.com



100			
	2013	2023*	
POPULATION (000S)	122.8	116.9	
EMPLOYMENT (000S)	42.9	41.1	
UNEMPLOYMENT RATE	8.4%	3.7%	
PER CAPITA INCOME (000S)	\$33.7	\$49.4	

EMPLOYMENT BY INDUSTRY Health care: 17.2% Retail: 15.4%

LARGEST PRIVATE-SECTOR EMPLOYER UNC Health Wayne

LARGEST CITY/TOWN Goldsboro: population 34,239

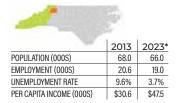
COUNTY PROPERTY TAX 76.8 cents per \$100 value

HIGHER EDUCATION University of Mount Olive Wayne Community College

WILKES

Wilkes Economic Development Corp.

336-838-1501 wilkesedc.com



EMPLOYMENT BY INDUSTRY Manufacturing: 17.4% Health care: 16.2%

LARGEST PRIVATE-SECTOR EMPLOYER
Tvson Farms

LARGEST CITY/TOWN North Wilkesboro: population 4,392

COUNTY PROPERTY TAX 66.0 cents per \$100 value

HIGHER EDUCATION Wilkes Community College

WILSON

Wilson Economic Development Council

252-237-1115 wilsonedc.com

	2013	2023*
POPULATION (000S)	79.7	78.4
EMPLOYMENT (000S)	37.7	35.7
UNEMPLOYMENT RATE	11.7%	4.9%

\$35.1

EMPLOYMENT BY INDUSTRY Manufacturing: 20.9% Health care: 12.7%

LARGEST PRIVATE-SECTOR EMPLOYER Bridgestone Americas

LARGEST CITY/TOWN Wilson: population 48,098

COUNTY PROPERTY TAX 59.5 cents per \$100 value

HIGHER EDUCATION Barton College; Wilson Technical Community College

YADKIN

Yadkin County Economic Development Council

336-679-2200 yadkinedc.com



100	2013	2023*
POPULATION (000S)	37.9	374.0
EMPLOYMENT (000S)	10.4	10.0
UNEMPLOYMENT RATE	7.5%	3.1%
PER CAPITA INCOME (000S)	\$31.2	\$47.5

EMPLOYMENT BY INDUSTRY Manufacturing: 24.7% Construction: 9.7%

LARGEST PRIVATE-SECTOR EMPLOYER Unifi Manufacturing

LARGEST CITY/TOWN Yadkinville: population 3,026

COUNTY PROPERTY TAX 65.0 cents per \$100 value

HIGHER EDUCATION Surry Community College

YANCEY

PER CAPITA INCOME (000S)

Yancey County Economic Development Commission

828-682-7722 yanceyedc.org



100	2013	2023
POPULATION (000S)	17.8	18.5
EMPLOYMENT (000S)	3.7	4.5
UNEMPLOYMENT RATE	10.2%	3.1%
PER CAPITA INCOME (000S)	\$30.3	\$42.0

EMPLOYMENT BY INDUSTRY Manufacturing: 22.9% Retail: 14.5%

LARGEST PRIVATE-SECTOR EMPLOYER
Altec Industries

LARGEST CITY/TOWN Burnsville: population 1,585

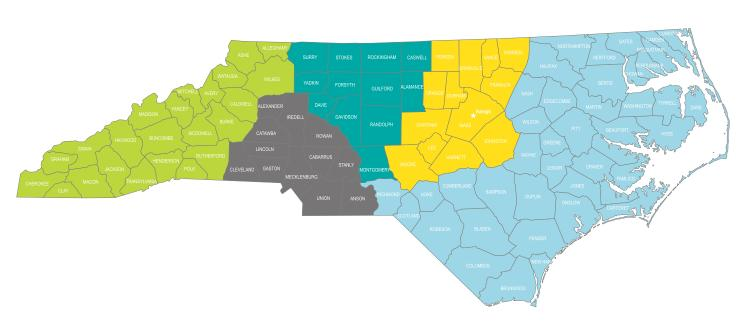
COUNTY PROPERTY TAX 52.0 cents per \$100 value

HIGHER EDUCATION Mayland Community College

SOURCES

Population, counties, largest city/town, employment and unemployment rate: N.C. Office of State Budget and Management. Hyde and Currituck counties have no incorporated towns. Employment share by industry sector and largest private-sector employer: N.C. Department of Commerce Labor and Economic Analysis Division, as of fourth quarter of 2023. 2024-25 property-tax rate: N.C. Department of Revenue. Per capita income: U.S. Bureau of Economic Analysis. Community colleges are listed for every county in their designated service area.

*Per capita income is for 2022, the most recent year available.



100 YEARS AGO, AN AMAZING STORY WAS BEING WRITTEN.



And it's still being written today.

It's the story of all of us. It started as a community newspaper and has now become North Carolina's fastest growing media company.

